HOME COLLECTION

2021



AUDIO SOLUTIONS HANDCRAFTED IN FRANCE



For more than four decades, Focal has created speaker drivers and high-end loudspeakers that deliver a unique sound. Our brand values are innovation and performance; excellence and pleasure.

We are globally renowned for our exclusive technologies. The result of this technological heritage is class-leading products offering a natural, authentic performance, imbued with clarity and power.

With our collection of acoustic loudspeakers, we bring you excellent listening quality, both in stereo and Home Cinema set ups, through solutions with an exceptional design.



O1. UTOPIA

O2. SOPRA

17



O3. Kanta

04.ARIA

05. Chora

35



O6. SUBWOOFERS

41

07. ASTRAL 16

45




23

01.

UTOPIA

The legend continues

The embodiment of Focal excellence, the Utopia III Evo line is distinguished by its incredible silhouette, cutting-edge, exclusive technology, finishes inspired by the luxury car industry and, of course, the unrivalled listening experience they deliver. They are also home to the best components of their generation, like their cabling that is manufactured in France. Utopia is an icon, and still streets ahead of the rest.





'W' sandwich cone



Large laminar vent



Pure Beryllium tweeter



Power Flower™ technology



Focus Time



TMD® surround







GRANDE UTOPIA EM EVO

The ultimate sound

Grande Utopia has left an indelible mark with each generation; it is Focal's most successful concept. With its exceptional performance and unique style, it is no longer simply a monument to technology, it is also a sound sculpture. Each speaker driver is housed inside a separate box. These boxes make up the spectacular spinal column of the loudspeaker and can be tilted by a dedicated handle. This adjustable 'Focus Time' function means you can achieve an absolutely perfect sound image based on the configuration of your room.









GRANDE UTOPIA EM EVO

STELLA UTOPIA EM EVO

	ORANDE OTOFIA EN EVO	STEELA GTOFIA EN EVO	
Туре	4-way bass-reflex floorstanding loudspeaker	3-way bass-reflex floorstanding loudspeaker	
Drivers	 Electro-Magnetic 16" (40cm) 'W' Woofer Multiferrite 11" (27cm) 'W' Low-Mid Woofer 2 x 6½" (16.5cm) 'W' Midrange Power Flower™ with TMD® suspension and NIC motor 1" (27mm) IAL2 pure Beryllium inverted dome tweeter 	 Flectro-Magnetic 13" (33cm) 'W' Wooter 	
Frequency response	18Hz - 40kHz	22Hz - 40kHz	
Low frequency point (-6dB)	14Hz	18Hz	
Crossover frequency	80 / 220 / 2,300Hz	230 / 2,200Hz	
Sensitivity (2.83V/1 m)	94dB	94dB	
Nominal impedance	8Ω (min 3Ω)	8Ω (min 2.8Ω)	
Recommended amplifier power	50 - 1,500W	50 - 1,000W	
Dimensions (HxWxD)	7% x 25¾ x 345%" (201 x 65.4 x 88cm)	61¾ x 21¾ x 32¾" (155.8 x 55.3 x 83cm)	
Net weight (by unit)	584lbs (265kg)	375lbs (170kg)	
Finishes			





MAESTRO UTOPIA EVO

3-way bass-reflex

floorstanding loudspeaker

- 11" (27cm) 'W' Woofer with a Magnetic Damping System (MDS) • 11" (27cm) 'W' Woofer Power Flower ™
- 11" (27cm) 'W' Woofer Power Flower™
- 6½" (16,5cm) 'W' Midrange with TMD® suspension and NIC motor
- 1" (27mm) IAL2 pure Beryllium

SCALA UTOPIA EVO

3-way bass-reflex floorstanding loudspeaker

- - 6½" (16,5cm) 'W' Midrange with TMD® suspension and NIC motor
 - 1" (27mm) IAL2 pure Beryllium inverted dome tweeter

inverted dome tweeter	
25Hz - 40kHz	27Hz - 40kHz
21Hz	24Hz
280 / 2,200Hz	220 / 2,400Hz
93dB	92dB
8Ω (min 3.1Ω)	8Ω (min 3.2Ω)
50 - 600W	50 - 500W
57% x 17% x 30¼" (147 x 45.5 x 77cm)	(49½ x 15½ x 26¾") 124.7 x 39.3 x 67cm
256lbs (116kg)	187lbs (85kg)









Type





DIABLO UTOPIA COLOUR EVO

2-way bass-reflex compact bookshelf loudspeaker

VIVA/VIVA CENTER UTOPIA COLOUR EVO

3-way LCR bass-reflex loudspeaker

Drivers	 6½" (16.5cm) 'W' Mid-Bass Power Flower™ 1" (27mm) IAL2 pure Beryllium inverted dome tweeter 	 2 x 8" (21cm) 'W' Woofers 6½" (16.5cm) 'W' Midrange Power Flower™ 1" (27mm) IAL2 pure Beryllium inverted dome tweeter
Frequency response	44Hz - 40kHz	39Hz - 40kHz
Low frequency point (-6dB)	40Hz	34Hz
Crossover frequency	2,200Hz	270Hz / 2,200Hz
Sensitivity (2.83V/1 m)	89dB	92dB
Nominal impedance	8Ω (min 4Ω)	8Ω (min 3.2Ω)
Recommended amplifier power	25 - 200W	50 - 600W
Dimensions	17 x 101/8 x 163/4"	37% x 12% x 20%"
(HxWxD)	(43.1 x 25.8 x 42.7cm)	(94.2 x 32.2 x 51cm)
Net weight (by unit)	44lbs (20kg)	125lbs (57kg)
Finishes		$\bullet \bigcirc \bullet \bullet \bullet$



SUB UTOPIA EM COLOUR EVO

Subwoofer (see p.40)



DIABLO UTOPIA COLOUR EVO STAND

Height: 24" (60cm) Graphite Black finish



VIVA / VIVA CENTER UTOPIA COLOUR EVO STAND

Height: 16" (40cm) Graphite Black finish

02.

SOPRA

Revealing the invisible

The Sopra range gloriously releases the essence of music: you will feel like you are listening to some sounds for the very first time. In addition to finishes in Carrara White, Black Lacquer and Electric range, Sopra N°1, N°2 and N°3 are also available in Light Oak and Black Oak, the wood having been meticulously crafted by our cabinet-makers in order to bring you unique pieces. Having total mastery over its available space, Sopra is a delight for aesthetes of form and sound.





'W' sandwich cone



Pure Beryllium IHL tweeter



TMD® surround



NIC technology



Black Lacquer



Carrara White



Electric Orange



Black Oak



Light Oak









	SOPRA N°3	SOPRA N°2	SOPRA N°1
Туре	3-way bass-reflex floorstanding loudspeaker	3-way bass-reflex floorstanding loudspeaker	2-way bass-reflex bookshelf loudspeaker
Drivers	 2 x 8" (21cm) 'W' Woofer with NIC motor 6½" (16.5cm) 'W' Midrange with TMD® suspension and NIC motor 1" (27mm) IHL pure Beryllium inverted dome tweeter 	 2 x 7" (18cm) 'W' Woofer with NIC motor 6½" (16.5cm) 'W' Midrange with TMD® suspension and NIC motor 1" (27mm) IHL pure Beryllium inverted dome tweeter 	 6½" (16.5cm) 'W' Mid-Bass with TMD* suspension and NIC motor 1" (27mm) IHL pure Beryllium inverted dome tweeter
Frequency response	33Hz - 40kHz	34Hz - 40kHz	45Hz - 40kHz
Low frequency point (-6dB)	26Hz	28Hz	41Hz
Crossover frequency	250Hz / 2,200Hz	250Hz / 2,200Hz 2,200Hz	
Sensitivity (2.83V/1 m)	91,5dB	91dB	89dB
Nominal impedance	8Ω (min 3.1Ω)	8Ω (min 3.1Ω)	8Ω (min 3.9Ω)
Recommended amplifier power	40 - 400W	40 - 300W	25 - 150W
Dimensions	49% x 15¾ x 23%"	46% x 14% x 21¼"	16% x 11 x 15¾"
(HxWxD)	(126.4 x 40.2 x 59.5cm)	(119 x 35.8 x 54cm)	(42.5 x 27.9 x 39.6cm)
Net weight (by unit)	154lbs (70kg)	121lbs (55kg)	42lbs (19kg)
Finishes			





SOPRA SURROUND BE

3-way bass-reflex center loudspeaker

SOPRA CENTER

2-way sealed bipolar surround loudspeaker

- 2 x 6½" (16.5cm) 'W' Woofers
- 3" (8cm) 'W' Midrange
- 1" (27mm) IHL pure Beryllium inverted dome tweeter
- 2 x 6½" (16.5cm) 'W' Mid-Bass
- 2 x 1" (27mm) IHL pure Beryllium inverted dome tweeter

55Hz - 40kHz	72Hz - 40kHz
50Hz	59Hz
500Hz / 2,200Hz	2,400Hz
91dB	91dB
8Ω (min 4.1Ω)	$4\Omega/8\Omega$ (min $3\Omega/6\Omega$ (bipole/monopole))
40 - 200W	40 - 200W
9¼ x 24 x 13¾"	15¾ x 16¼ x 7½"
(23.5 x 60.9 x 35cm)	(39 x 43 x 19cm)
121lbs (19kg)	28lbs (13kg)
•	•



SW 1000 BE

Subwoofer (see p.40)



SOPRA STAND

Height: 24" (60cm) Graphite Black finish O3. KANTA

Performance meets style

Kanta is all about superb performance in an even more tightly controlled space. Precision, detail, warmth and musical sounding are its key sound characteristics. The range also stands out for its modern design and decidedly disruptive aesthetics. The front panels of its four models, in either a lacquered or a matte finish, offer various combination options to cater to all tastes and to suit diverse environments.





Flax cone



Focus Time



TMD® surround



Beryllium tweeter



Carrara White



Black Lacquer




Walnut High Gloss & Black Lacquer



Walnut Mate & Ivory



Walnut Mate & Dark Grey



27







	KANTA N°3	KANTA N°2	KANTA N°1
Туре	3-way bass-reflex floorstanding loudspeaker	3-way bass-reflex floorstanding loudspeaker	2-way bass-reflex bookshelf loudspeaker
Drivers	 2 x 8" (21 cm) Flax bass with NIC motor 6½" (16.5 cm) Flax Midrange with TMD® suspension and NIC motor 1" (27mm) IAL3 pure Beryllium inverted dome tweeter 	 2 x 6½" (16.5cm) Flax Woofer with NIC motor 6½" (16.5cm) Flax Midrange with TMD® suspension and NIC motor 1" (27mm) IAL3 pure Beryllium inverted dome tweeter 	 6½" (16.5 cm) Flax Mid-Bass with TMD® suspension and NIC motor 1" (27 mm) IAL3 pure Beryllium inverted dome tweeter
Frequency response	33Hz - 40kHz	35Hz - 40kHz	46Hz - 40kHz
Low frequency point (-6dB)	26Hz	29Hz	42Hz
Crossover frequency	250Hz / 2,500Hz	260Hz / 2,700Hz	2,400Hz
Sensitivity (2.83V/1 m)	91dB	91dB	88dB
Nominal impedance	8Ω (min 3Ω)	8Ω (min 3.1Ω)	8Ω (min 3.9Ω)
Recommended amplifier power	40 - 400W	40 - 300W	25 - 150W
Dimensions (HxWxD)	50% x 15¼ x 20½" (128 x 38.6 x 52cm)	44 x 12% x 18¾" (111.8 x 32.1 x 47.7cm)	16% x 9¼ x 15¾" (42.2 x 23.4 x 39cm)
Net weight (by unit)	101lbs (46kg)	77lbs (35kg)	29lbs (13kg)
Finishes			



KANTA CENTER

2-way bass-reflex center loudspeaker

- 6½" (16.5 cm) Flax Mid-Bass with TMD® suspension and NIC motor
- 1" (27 mm) IAL3 pure Beryllium inverted dome tweeter

55Hz - 40kHz

50Hz

2,400Hz

91dB

8Ω (min 3.5Ω)

40 - 200W

9½ x 22 x 15¾" (24.6 x 56.1 x 39cm)

40lbs (18kg)













SUB 1000 F

Subwoofer (see p.40)



KANTA N°1 STAND

Adjustable height from 24" to 25" (61,5 to 64,1cm) Graphite Black finish



KANTA CENTER STAND


Adjustable height from 16.5" to 17.5" (42,4 to 45cm) Graphite Black finish

04.

ARIA

High-Fidelity guaranteed

The harmonic richness of the Aria line is a guarantee of genuine high-fidelity musical sound. Exclusive to Focal, the Flax cone of each speaker driver is a treat for the eyes, as well as the ears. From the cabinet to its natural design, nothing is left to chance - ensuring you will always enjoy an expressive, balanced listening experience.





Flax cone



TNF Tweeter



Leather effect front panel



Front port



Aluminium alloy stand



Black High Gloss



Noyer Finish









	ARIA 948	ARIA 936	ARIA 926
Туре	3-way bass-reflex floorstanding loudspeaker	3-way bass-reflex floorstanding loudspeaker	3-way bass-reflex floorstanding loudspeaker
Drivers	 2 x 8" (21cm) Flax Woofer 6½" (16.5cm) Flax Midrange 1" (25mm) TNF Al/Mg inverted dome tweeter 	 3 x 6½" (16.5cm) Flax Woofer 6½" (16.5cm) Flax Midrange 1" (25mm) TNF Al/Mg inverted dome tweeter 	 2 x 6½" (16.5cm) Flax bass 6½" (16.5cm) Flax Midrange 1" (25mm) TNF Al/Mg inverted dome tweeter
Frequency response	37Hz - 28kHz	39Hz - 28kHz	45Hz - 28kHz
Low frequency point (-6dB)	31Hz	32Hz	37Hz
Crossover frequency	280Hz / 2,600Hz	260Hz / 3,100Hz	290Hz / 2,400Hz
Sensitivity (2.83V/1 m)	92.5dB	92dB	91.5dB
Nominal impedance	8Ω (min 2.5Ω)	8Ω (min 2.8Ω)	8Ω (min 2.9Ω)
Recommended amplifier power	40 - 350W	40 - 300W	40 - 250W
Dimensions (HxWxD)	45¼ x 14½ x 16% (115 x 37.1 x 42cm)	45½ x 11½ x 14½" (115 x 29.4 x 37.1cm)	40 ³ / ₄ x 11 ⁵ / ₈ x 14 ⁵ / ₈ " (103.5 x 29.4 x 37.1cm)
Net weight (by unit)	77lbs (35kg)	64lbs (29kg)	55lbs (25kg)
Finishes	• •	• •	• •







SUB 1000 F
Subwoofer (see p.40)

1299€

ARIA 906 ARIA CC 900 ARIA SR 900

2-way bass-reflex 2-way sealed bipolar

2-way bass-reflex 2-way bass-reflex bookshelf loudspeaker center loudspeaker

Flax Mid-Bass

AI/Mg inverted

dome tweeter

• 1" (25mm) TNF

- 6½" (16.5cm) 2
 - 2 x 6½" (16.5cm) Flax Mid-Bass
 - 1" (25mm) TNF Al/Mg inverted dome tweeter

2 x 5" (13cm)
Flax Mid-Bass
2 x 1" (25mm) TN

 2 x 1" (25mm) TNF Al/Mg inverted dome tweeter

Black Satin

surround loudspeaker

55Hz - 28kHz 57Hz - 28kHz 85Hz - 28Hz 67Hz 47Hz 50Hz 2,800Hz 2,800Hz 2,200Hz 89.5dB 91dB 90dB 8Ω (min 4.6Ω) 8Ω (min 4.3Ω) 8Ω (min 3.6Ω) 25 - 120W 40 - 200W 25 - 120W 115/8 x 153/4 x 61" 15¾ x 8½ x 11″ 7% x 21 x 95/8" (39 x 22.5 x 28cm) (20 x 53.3 x 24.5cm) (29.5 x 40 x 17cm) 19lbs (8.5kg) 23lbs (10.5kg) 12lbs (6kg)



S900 STAND

Aria 906 compatible Height: 24" (60cm) Aluminium finish 05.

CHORA

Step into High-Fidelity

Chora is proof that the manufacturing of affordable products in France does not mean skimping on listening quality or the choice of a sophisticated style signature. Equipped with the slatefiber cone - a Focal technology that delivers a unique 'slate' effect - these melodious, must-have loudspeakers combine performance and design as a first foray into the High-Fidelity and Home Cinema universe.





Slatefiber cone



AI/Mg TNF Tweeter



Dolby Atmos® effects




Black finish



Light Wood finish



Dark Wood finish



■■Dolby









	CHORA 826-D	CHORA 826	CHORA 816	CHORA 806
Туре	3-way bass-reflex floorstanding loud- speaker - 1-way sealed	3-way bass reflex floorstanding loudspeaker	2.5-way bass reflex floorstanding loudspeaker	2-way bass reflex bookshelf loudspeaker
Drivers	 2 x 6½" (16.5cm) Slatefiber Woofer 6½" (16.5cm) Slatefiber Midrange 1" (25mm) TNF Al/Mg inverted dome tweeter 	 2 x 6½" (16.5cm) Slatefiber Woofer 6½" (16.5cm) Slatefiber Midrange 1" (25mm) TNF Al/Mg inverted dome tweeter 	 6½" (16.5cm) Slatefiber Woofer 6½" (16.5cm) Slatefiber Midrange 1" (25mm) TNF Al/Mg inverted dome tweeter 	 6½" (16.5cm) Slatefiber Mid-Bass 1" (25mm) TNF Al/Mg inverted dome tweeter
Frequency response	48Hz - 28kHz Atmos: 100Hz - 20kHz	48Hz - 28kHz	50Hz - 28kHz	58Hz - 28kHz
Low frequency point (-6dB)	39Hz Atmos: 90Hz	39Hz	45Hz	49Hz
Crossover frequency	270Hz / 2,700Hz	270Hz / 2,700Hz	270Hz / 2,700Hz	3,000Hz
Sensitivity (2.83V/1 m)	91dB	91dB	89.5dB	89dB
Nominal impedance	8Ω (min 2.9Ω) Atmos: 6Ω	8Ω (min 2.9Ω)	8Ω (min 4Ω)	8Ω (min 4.6Ω)
Recommended amplifier power	40 - 250W	40 - 250W	40 - 200W	25 - 120W
Dimensions (HxWxD)	41% x 12 x 15¼" (105 x 30 x 39cm)	41% x 12 x 15¼" (105 x 30 x 39cm)	40¼ x 12 x 15¼" (102 x 30 x 39cm)	17 x 8¼ x 105/8" (43 x 21 x 27cm)
Net weight (by unit)	49lbs (22kg)	47lbs (21kg)	41lbs (18.5kg)	16lbs (7.5kg)
Finishes				





CHORA CENTER

CHORA SURROUND

2-way sealed center loudspeaker

2-way sealed surround loudspeaker

- 2x 6½" (16.5cm) Slatefiber Mid-Bass
- 2x 6½" (16.5cm)
 Slatefiber Mid-Bass
 1" (25mm) TNF
- 1" (25mm) TNF Al/Mg inverted dome tweeter
- 1" (25mm) TNF Al/Mg inverted dome tweeter

59Hz - 28kHz	80Hz - 28kHz
51Hz	67Hz
2,100Hz	3,000Hz
91dB	89dB
8Ω (min 3.8Ω)	8Ω (min 4.5Ω)
40 - 200W	25 - 100W
8¼ x 20% x 10"	17½ x 4 x 12%"
(21 x 53 x 25cm)	(44.5 x 10 x 32cm)
20lbs (9kg)	12lbs (5.5kg)



CHORA 806 STAND

Height: 21% (55cm) Black finish



SUB 600P

Subwoofer (see p.40)

CHORA CENTER STAND
Height: 17^{1/4} (45cm)

Height: 17st (45cn Black finish

O6. SUBWOOFERS

Dynamics, impact and power

The subwoofer is a major component of any audio installation, providing dynamics and intensity. With their seductive design, Focal subwoofers offer deep, impactful and powerful bass. They effectively complement a wide range of audio set-ups, from the ultimate Home Cinema installations to the most compact hi-fi systems.



43 |





SUB UTOPIA EM COLOUR EVO

SW 1000 BE

Туре	Stackable passive subwoofer		Active bass-reflex subwoofer
Drivers	 Electro-Magnetic 13" (33cm) 'W' bass driver Stackable (up to 3 subwoofers tall) Almost 130dB SPL at 1m (in a corner) 		13" (33cm) 'W' woofer
Frequency response	22Hz - 500Hz		20Hz - 150Hz
Low frequency point (-6dB)	19Hz		18Hz
Functions	Sensitivity (2.83V/1m)	93dB	 LFE/Stereo/Digital inputs Adjustable LPF: 50Hz to 150Hz (24dB/oct.),
	Nominal impedance	8Ω 8Ω (min 5.5Ω)	48dB/oct.Adjustable subsonic filter3 user memories
	Recommended amplifier power	500 - 1.000W	 Night mode and Boost mode Autopower
Amplifier power	-		600W BASH® amplifier
Dimensions (HxWxD)	24¾ x 19 x 24¾" (63 x 48 x 62cm)		21 x 19¾ x 16 ^{7/8} " (53.5 x 50 x 43cm)
Net weight (by unit)	159lbs (72kg)		92lbs (42kg)
Finishes	$\bullet \bigcirc \bullet \bullet \bullet$		•





SUB 1000F	SUB 600P
Active sealed subwoofer	Active closed subwoofer
12" (30cm) Flax woofer	12" (30cm) Polyflex woofer
24Hz - 160Hz	28Hz - 270Hz
22Hz	26Hz
 LFE/Stereo inputs Adjustable subsonic filter: 40Hz to 160Hz/12dB/Oct Phase inverter: 0 - 180° Autopower 	 RCA input: Right, left, LFE Crossover Frequency: Variable 40Hz - 200Hz (LFE) Phase inverter: 0 - 180° AutoStandby enable / disable
1000W BASH® amplifier	600W Dynamic 300W RMS
16½ x 15¾ x 16½" (42 x 40 x 42cm)	15¾ x 15¾ x 16¾" (40 x 40 x 42.5cm)
47lbs (21.5kg)	46lbs (21kg)

A- FOCAL ASTRAL 16

07.

ASTRAL 16

Sound immersion

Astral 16 is a 16-channel audio-video processor and amplifier that allows you to get the best from your loudspeakers. Compatible with Control4, Crestron, Savant and RTI, this cutting-edge electronic device incorporates 12 class-D amplifier channels and handles all audio formats (DolbyAtmos®, DTS:X™ etc.). You can control whichever system you want by room via a simple app, enjoy access to technical support at any time and customise your system as desired.









Home Cinema & Multiroom



Upgradable product



12 x 250W RMS



Dolby Atmos[®] DTSX[®] - Auro 3D[®]



Dirac Live acoustics correction





ASTRAL 16

	ASTRAL ID	
Туре	16 channel audio-video processor and ampli	fier
	Compatible formats	Dolby Atmos* / DTS:X™ / Auro-3D*
	Compatible formats	Powered by Dirac Live*: target curve editable from 20Hz to 20kHz for all channels
Main features		(including subwoofers), phase correction full bandwidth 20Hz - 20kHz on all channels (including subwoofers)
	• 'Remote Monitoring' function	
	Output channels	16
	 Decoding / upmixing channels 	Up to 16 channels
	Input sampling rate supportedStereo downmix	Up to 192kHz
Multichannel /	Bass management	Fully flexible
Surround Processing	Multi-subwoofer channels	Unlimited
	Multi-way crossover	(6-12-18-24-36-48dB/oct)
	20 Parametric EQ per channel	(0 12 10 24 30 40db/00t/)
	HDMI inputs	7 : HDMI 2.0 / HDCP 2.2
	HDMI outputs (mirror)	1 : HDMI 2.0 / HDCP 2.2 (with eARC) 2 : HDMI 2.0 / HDCP 2.2
	Supported video format	up to 4K UHD
НОМІ	High Dynamic Range	HDR10 / HLG
	Color Space and Subsampling	4:4:4, 4:2:2, 4:2:0
	Deep Color	12 bpc
	Max resolution supported	4K 60fps 4:4:4 8bpc
	• HDMI	3D / 4K / eARC
Audio Inputs	Digital input	3 x coaxial, 3 x optical
	Analog stereo inputs	4 x RCA inputs
	 Amplified main outputs 	12
	 Analog main outputs, balanced 	4 x XLR
	 Stereo downmix outputs, balanced 	2 x XLR
	 Technology 	Class D
	 Amplified channels 	12
Amplified Audio		
Outputs	 Continuous power output, per channel, to 0.1%THD 	8Ω / 4Ω / 2.7Ω
	3 channels driven simultaneous	200W / 400W / 650W
	6 channels driven simultaneous	200W / 350W / 350W
	• 12 channels driven simultaneous	200W / 300W

Set-Up Management	 Configurable multi-theater management Configurable audio zones management Unlimited Theater and audio zones listening presets Backup and restore of set-up Firmware update via USB/network 	
Control Inputs and Outputs	USB type AEthernetTriggerIR remote ports, in/out	2 4 (out) 1/1
Control and custom Installation	 Web-based product configurator TCP/IP API based control Focal Remote iPad* control application Home automation Front panel display 	Control4, Crestron, RTI and Savant TFT 4.3"
Power Supply	 Voltage range Type Range selection	100V to 240V SMPS Universal
Supplied with	 Calibrated measurement microphone and tripod Dirac Live* license 32.9ft (10m) cable with infra-red detector Mounting kit 	
Dimensions avec stands (HxWxD)	7½ x 18¾ x 19¼" (19.1 x 47.9 x 49cm)	
Weight	Weight net with stands Weight net with accessories for Rack (kg/lbs)	44.1lbs (20kg) 50.7lbs (23 kg)

6- FOCAL ASTRAL 16

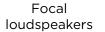
51

FOCAL & NAIM

Complete systems

With Focal and Naim's complementary products, you can enjoy complete solutions. Our loudspeakers are designed to reveal a pure sound, the embodiment of the spirit of High Fidelity. Our all-in-one systems allow you to take full advantage of the loudspeakers' performance, and are a simple and smart way of managing your music from a single source: access integrated streaming services, (Spotify, Tidal, Qobuz, etc.), improve the sound of your TV, and enjoy your CDs and radio stations and more.







Uniti music-streaming system



Matching cables


CHORA 806 UNITI ATOM



CHORA 826 UNITI ATOM



ARIA 926 UNITI STAR



KANTA N°1 UNITI STAR



KANTA N°2 UNITI NOVA





UTOPIA



'Musically, audiophiles could not ask for anything more than the Grande'

AUDIOPHILIA

'The Stellas are really bespoke loudspeakers, and to me, musical works of art'

TONE PUBLICATIONS



'With all that grace, power, and finesse on tap, when it comes to music the Maestro is a genuinely do it all performer'

HIFI PLUS





SOPRA



'The Sopra N°2 is literally and figuratively an impressive loudspeaker'

THE EARNET



'It's difficult to live without it'

SOUND STAGE HIFI





KANTA





'The Focal Kanta N°3 delivers terrific sound quality and a stylish design for its price'

WHAT HI-FI

'Tonally, the Focal is absolutely magnificent'

AV FORUMS









'The sound quality offered for the price is excellent'

THE EAR NET



'It offers superb tonality, a wonderful soundstage and it is built like a Swiss watch'

AV FORUMS





CHORA



'A supremely talented speaker that delivers an exceptional level of performance'

HIFICHOICE

'Focal's 5.1.4 Chora system delivers impressive performance for the price and is equally adept at movies and music'

SOUND AND VISION







ASTRAL 16



'An experience that was spine-tingling'

HOME CINEMA CHOICE

'This is high-end hardware fit for the finest of setups'

AVTECH MEDIA



COLLECTIONS

Combining performance and design, Focal's collections are a revelation, awakening the emotions through a supreme listening experience. And it doesn't matter where you are. At home with traditional and in-wall / inceiling loudspeakers, Home Cinema systems and open-back headphones; on the go with closed-back headphones and in-car kits; in the studio with professional monitors; and even at sea with specialist yacht solutions.







Home Collection





Motorities Collection





Professional Collection



Enjoy an incredible sound experience

Find our products in 10,000 retail partner stores across the world, but also in our Focal Powered by Naim shops. These shops, dedicated to our brands, invite you to dive into our world, our savoir-faire and immerse yourself in the Focal & Naim sound.

AUSTRALIA Adelaide - Melbourne -Perth - Sydney

> **CHINA** Guangzhou

CZECH REPUBLIC Prague

FRANCE

Cannes - Lyon - Perpignan

GERMANY Berlin SOUTH KOREA

Seoul Gangnam-gu -Seoul Hanam

USA

Dallas - Houston - Miami





For more information, scan the QR code or find us at:

www.focal.com



Focal JMLab®

BP 374 - 108, rue de l'Avenir - 42353 La Talaudière cedex - France - +33 (0) 477 435 700

Focal* is a registered trademark of Focal JMLab*, Naim* is a registered trademark of Naim Audio*.

Due to constant technological advances, Focal JMLab* and Naim Audio* reserve the right to modify prices and specifications without notice.

Non-binding pictures. Pictures: L'Atelier Sylvain Madelon / Envato Elements. SCAA/30/06/2021 - v1

